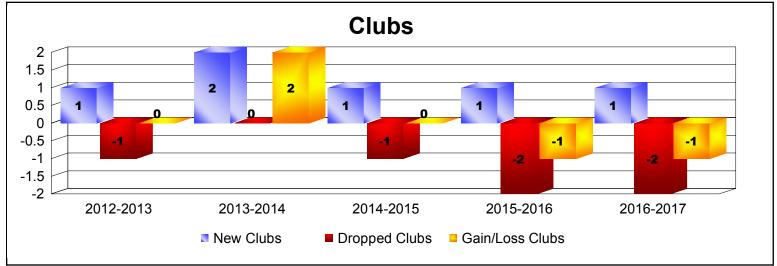
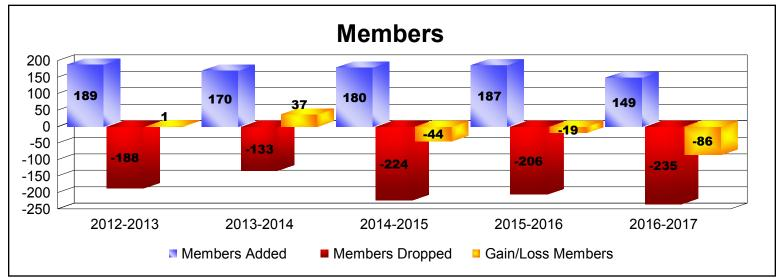
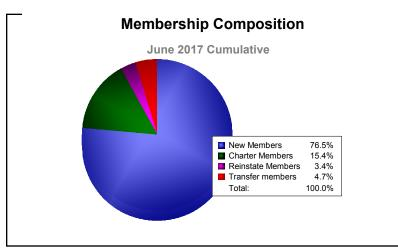
District LC 2

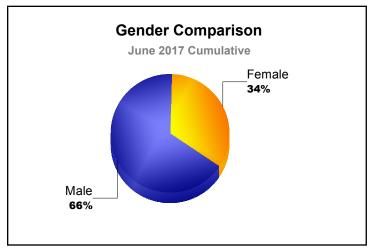
As of June 2017 Cumulative

Year	New Clubs	Dropped Clubs	Gain/ Loss Clubs	New Members	Charter Members	Reinstate Members	Transfer Members	Total Member Added	Total Members Dropped	Gain/ Loss Members
2012-2013	1	-1	0	156	20	7	6	189	-188	1
2013-2014	2	0	2	127	41	2	0	170	-133	37
2014-2015	1	-1	0	134	23	7	16	180	-224	-44
2015-2016	1	-2	-1	144	25	8	10	187	-206	-19
2016-2017	1	-2	-1	114	23	5	7	149	-235	-86
Average	1	-1	0	135	26	6	8	175	-197	-22









MBR0065 Page 1 of 1 7/21/2017 12:49:07PM